Altice France (SFR) Q2 2023 Results

August 8, 2023



Disclaimer

FORWARD-LOOKING STATEMENTS

Certain statements in this presentation constitute forward-looking statements. These forward-looking statements include, but are not limited to, all statements of historical facts contained in this presentation, including, without limitation, those regarding our intentions, beliefs or current expectations concerning, among other things: our future financial conditions and performance, results of operations and liquidity; our strategy, plans, objectives, prospects, growth, goals and targets; and future developments in the markets in which we participate or are seeking to participate. These forward-looking statements can be identified by the use of forward-looking terminology, including the terms "believe", "could", "estimate", "expect", "forecast", "intend", "may", "plan", "project" or "will" or, in each case, their negative, or other variations or comparable terminology. Where, in any forward-looking statement, we express an expectation or belief as to future results or events, such expectation or belief is expressed in good faith and believed to have a reasonable basis, but there can be no assurance that the expectation or belief will be achieved or accomplished. To the extent that statements in this presentation are not recitations of historical fact, such statements constitute forward-looking statements, which, by definition, involve risks and uncertainties that could cause actual results to differ materially from those expressed or implied by such statements including risks referred to in the Altice France Holding S.A. or Altice France S.A., as the case may be, annual and quarterly financial statements.

FINANCIAL MEASURES

SFR refers to the Altice France Holding Restricted Group. Altice France Holding S.A. is a subsidiary of Altice Luxembourg S.A. Altice France Holding S.A. holds 100% less one share of Altice France S.A. and Altice France S.A. and Altice France S.A. and Its consolidated entities, excluding the legal entity that has been declared as an 'unrestricted subsidiary', SportsCoTV S.A.S, the company that houses the Altice TV activity.

This presentation contains measures and ratios (the "Non-GAAP Measures"), including Adjusted EBITDA, Capital Expenditure ("Capex") and Operating Free Cash Flow, that are not required by, or presented in accordance with, IFRS or any other generally accepted accounting standards. We present Non-GAAP Measures because we believe that they are of interest to the investors and similar measures are widely used by certain investors, securities analysts and other interested parties as supplemental measures of performance and liquidity. The Non-GAAP Measures may not be comparable to similarly titled measures of other companies or have limitations as analytical tools and should not be considered in isolation or as a substitute for analysis of our, or any of our subsidiaries', operating results as reported under IFRS or other generally accepted accounting standards. Non-GAAP measures such as Adjusted EBITDA are not measurements of our, or any of our subsidiaries', performance or liquidity under IFRS or any other generally accepted accounting principles, including U.S. GAAP. In particular, you should not consider Adjusted EBITDA as an alternative to (a) operating profit for the period (as determined in accordance with IFRS) as a measure of our, or any of our operating entities', operating performance, (b) cash flows from operating, investing and financing activities as a measure of our, or any of our subsidiaries', ability to meet its cash needs or (c) any other measures of performance under IFRS or other generally accepted accounting standards. In addition, these measures may also be defined and calculated differently than the corresponding or similar terms under the terms governing our existing debt.

Adjusted EBITDA is defined as operating profit before depreciation, amortization and impairment, other expenses and income (capital gains, non-recurring litigation, restructuring costs), share-based expenses and after operating lease expenses (i.e., straight-line recognition of the rent expense over the lease term as performed under IAS 17 Leases for operating leases). This may not be comparable to similarly titled measures used by other entities. Further, this measure should not be considered as an alternative for operating income as the effects of depreciation, amortization and impairment excluded from this measure do ultimately affect the operating results, which is also presented within the Altice France Holding S.A. or Altice France S.A., as the case may be, annual and quarterly financial statements in accordance with IAS 1 - Presentation of Financial Statements. All references to EBITDA in this presentation are to Adjusted EBITDA, as defined in this paragraph.

Capital expenditure (Capex), while measured in accordance with IFRS principles, is not a term that is defined in IFRS. However, management believes it is an important indicator as the profile varies greatly between activities:

- The fixed business has fixed Capex requirements that are mainly discretionary (network, platforms, general), and variable Capex requirements related to the connection of new customers and the purchase of Customer Premise Equipment (TV decoder, modern, etc.).
- Mobile Capex is mainly driven by investment in new mobile sites, upgrade to new mobile technology and licenses to operate; once engaged and operational, there are limited further Capex requirements.
- Other Capex: Mainly related to costs incurred in acquiring content rights.

Operating free cash flow (OpFCF) is defined as Adjusted EBITDA less Capex. This may not be comparable to similarly titled measures used by other entities. Further, this measure should not be considered as an alternative for operating cash flow as presented in the consolidated statement of cash flows in accordance with IAS 1 - Presentation of Financial Statements. It is simply a calculation of the two above mentioned non-GAAP measures.

Adjusted EBITDA and similar measures are used by different companies for differing purposes and are often calculated in ways that reflect the circumstances of those companies. You should exercise caution in comparing Adjusted EBITDA as reported by us to Adjusted EBITDA of other companies. Adjusted EBITDA as presented herein differs from the definition of "Consolidated Combined Adjusted EBITDA" for purposes of any of the indebtedness of the Altice France Holding Restricted Group. The financial information presented in this presentation, including but not limited to, the quarterly financial information, pro forma financial information as well as Adjusted EBITDA and OpFCF is unaudited.



Update on the Ongoing Investigation in Portugal

- As part of an ongoing investigation, the Portuguese authorities are investigating allegations of harmful practices and misconduct, notably private corruption, by certain individuals and entities related to Altice Portugal - a subsidiary of Altice International -, of which Altice Portugal is allegedly a victim.
- Immediate action has been taken across jurisdictions to protect the interests of the group and all stakeholders:
 - Investigations in Portugal and across other jurisdictions, including France, launched under the authority of a global investigation committee, to perform a thorough, independent and broad investigation in relevant jurisdictions (Ropes & Gray and DLA Piper France appointed as global co-ordinating counsel by Next Alt, with local counsel in addition to other advisors in local jurisdictions).
 - A small number of key legal representatives, managers and employees in Portugal and abroad have been placed on leave while this investigation is conducted, internal organisation reconfigured with the appropriate individuals covering the relevant positions.
 - Full review and thorough reinforcement of the approval process on all procurement, payments, purchase orders and related processes. Altice and its subsidiaries have already started transitioning from suppliers potentially implicated by the Portuguese authorities' investigation.
- Altice France will provide any material updates as appropriate and permissible in due course, with transparency throughout the process.
- Patrick Drahi and management team to host investor meetings in London and New York in September 2023.



Altice France Current Organisational Set-up

Simplified legal organisational chart Patrick Drahi - Controlling shareholder Next Alt Altice Group Lux 100% Altice France Holding 100% Altice France 100% 100% 50.01% **Telecom** Media **XpFibre** (SFR) (BFMTV / RMC)

Full local operating team Operating team Arthur Dreyfuss (37 years old) Chairman & CEO Altice France Mathieu Cocq (48 years old) CEO Telecom Benjamin Haziza (44 years old) CFO Éric Pradeau (54 years old) Head of B2C Emmanuel Pugliesi (47 years old) Head of B2B Olivier Tailfer (47 years old) CTO

Expert corporate overlay

Corporate team

- Consolidation & public reporting
- Board controlling
- Corporate finance incl. treasury
- Corporate legal
- Corporate tax
- M&A
- Investor relations & communications



Q2 2023 Summary

Financials trends in Q2 2023:

- Total revenue declined by -2.6% YoY
- Total EBITDA declined by -5.7% YoY
- Total OpFCF declined by -4.1% YoY

€1.4 billion liquidity and no material debt maturity before 2025

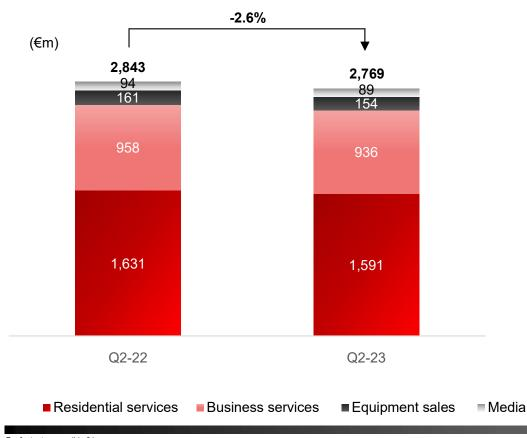
Pro forma net leverage of 6.3x on an L2QA basis and 6.0x on an LTM basis at the end of Q2 2023

Guidance reiterated:

- Mid-term: organic operating free cash flow growth of €1 billion, underpinned by revenue, EBITDA growth and Capex reduction (excluding impacts related to XpFibre)
- Target leverage of 4.5x net debt to EBITDA



Revenue Trends



Q2 2023 revenue trends YoY

• Telecom: -2.5%

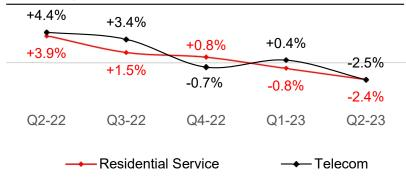
Residential services: -2.4%

Residential equipment: -4.5%

Business services: -2.3%

Media: -5.3%

Revenue growth evolution YoY



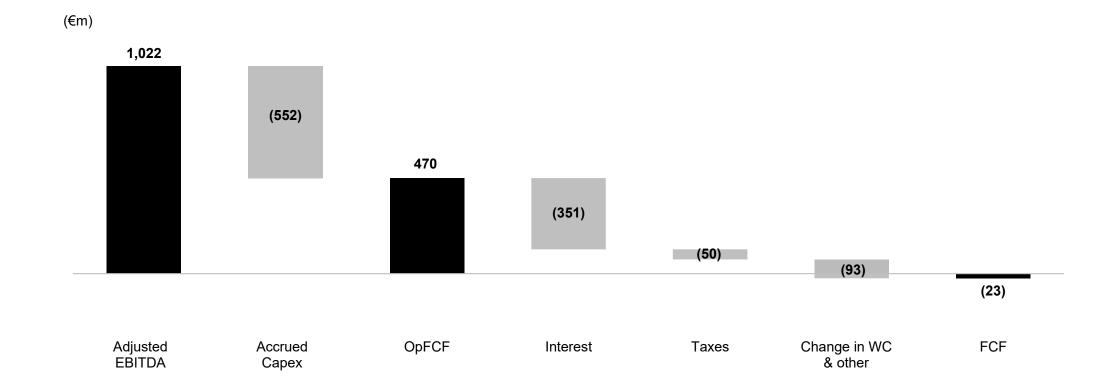


Summary Financials

€m	Q2-22	Q2-23	Growth YoY
Residential services	1,631	1,591	-2.4%
Residential equipment	161	154	-4.5%
Business services	958	936	-2.3%
Telecom	2,749	2,681	-2.5%
Media	94	89	-5.3%
Revenue	2,843	2,769	-2.6%
Telecom	1,052	995	-5.4%
Media	32	27	-16.4%
EBITDA	1,084	1,022	-5.7%
Talaaass	582	F42	C 90/
Telecom		543	-6.8%
Media	12	10	-20.8%
Accrued Capex	594	552	-7.0%
Telecom	470	453	-3.7%
Media	20	17	-13.8%
Total OpFCF	490	470	-4.1%



Q2 2023 Free Cash Flow

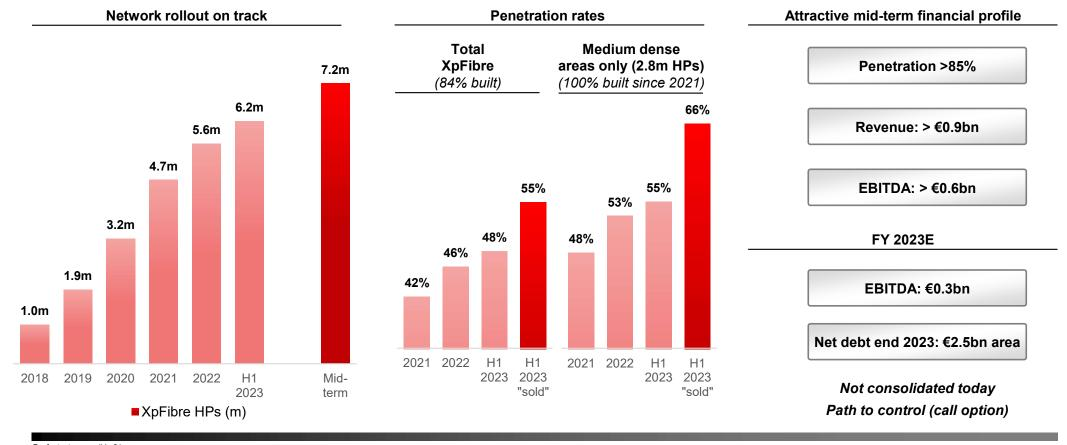


FCF excluding spectrum, IRUs and significant litigation paid and received





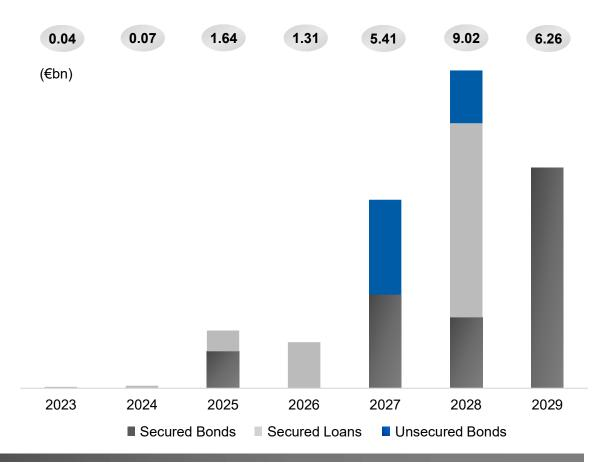
Update on XpFibre





SFR Capital Structure and Debt Maturity

Altice France			
Net debt	€23,861m		
WAL	4.6 years		
WACD	5.6%		
Fixed interest	84%		
Net leverage (LTM)	6.0x		
Net leverage (L2QA)	6.3x		
Liquidity	€1.4bn		
Unsecured			
Net debt	€4,191m		
WAL	4.1 years		
WACD	6.3%		
Net leverage (L2QA)	1.1x		
Secured			
Net debt	€19,670m		
WAL	4.7 years		
WACD	5.5%		
Net leverage (L2QA)	5.2x		





Deleveraging & Maturity Profile

Multiple inorganic levers & refinancing options

Focus on

- 2025 & 2026 maturities
- Inorganic deleveraging by 1x within 12 months
- Restore cost of debt, including unsecured debt
- Continued extension of maturity of capital structure

Levers

- Sell non-core assets (Datacentres, other options)
- XpFibre optionality (reconsolidation, recap, other)
- Strategic equity options
- Consolidation
- Shareholder equity

Whatever it takes

in due time and in the right manner



Q&A



Appendix



Mid-term EBITDA Growth: + €0.5bn

Revenue growth

- · Service revenue growth driven by residential subscriber and ARPU growth
- B2B revenue growth (excluding construction activity)

Op. Cost control

• Ongoing fibre migration will result in lower churn and less operating expenses

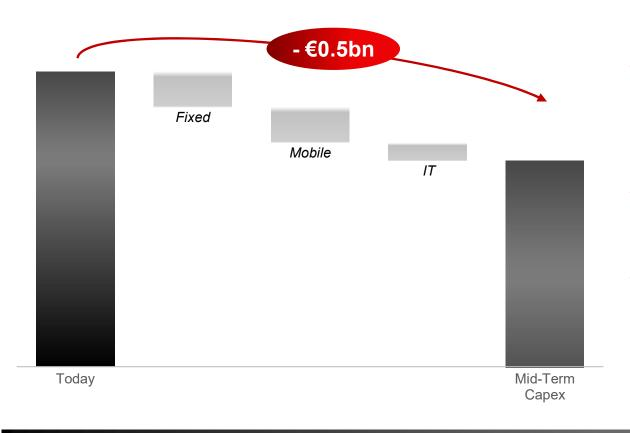
Cost savings

- IT simplification to drive additional cost savings
- Further digitalization to drive better customer experience and improved returns

Organic EBITDA growth from core activities: + €0.5bn (excluding construction activity)



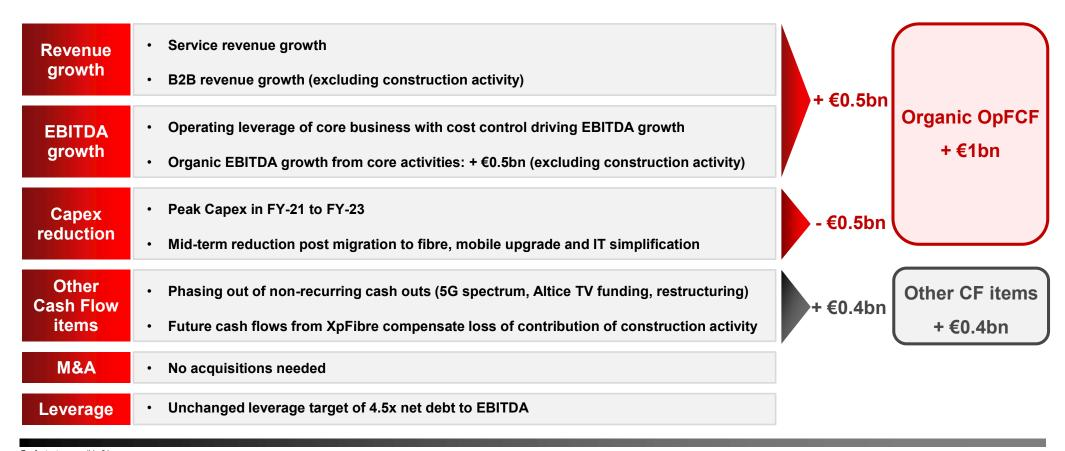
Mid-term Capex Reduction



- ✓ Fixed migration to fibre largely completed leading to lower churn and lower customer Capex (installations, CPE), Box / App evolution
- Mobile vendor upgrade and 5G investment cycle completed
- ✓ IT simplification and increased digitalization



Mid-term Financial Objectives





Reconciliation to Swap Adjusted Debt as of June 30, 2023

€m	Actual	Pro Forma
Total debenture and loans from financial institutions	23,515	23,515
Value of debenture and loans from financial Institutions in foreign currency converted at closing FX rate	-19,296	-19,296
Value of debenture and loans from financial institutions in foreign currency converted at hedged rate	19,647	19,647
Transaction costs	233	233
Total swap adjusted value of debenture and loans from financial institutions	24,099	24,099
Commercial paper	3	3
Overdraft	4	4
Other debt and leases	52	52
Gross debt consolidated	24,158	24,158
Cash	-362	-297
Net debt consolidated	23,796	23,861

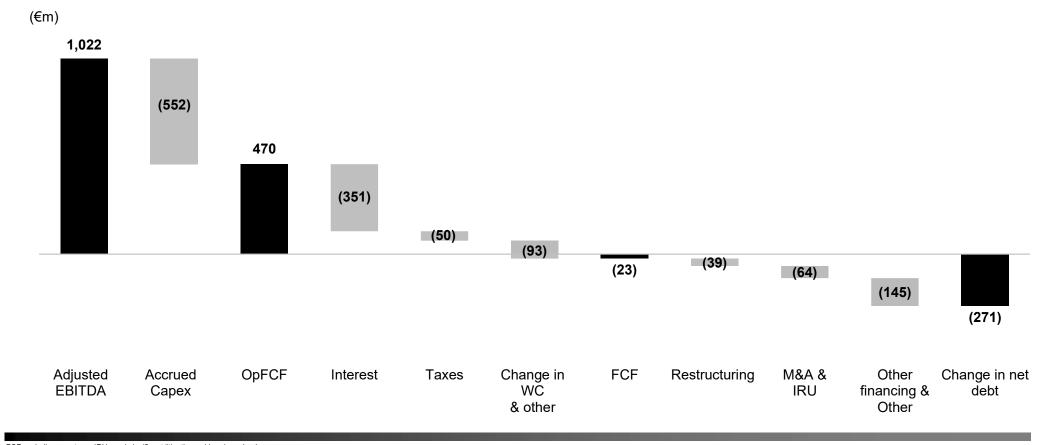


Pro Forma Leverage Reconciliation as of June 30, 2023

€m	Actual	Pro Forma
Gross debt consolidated	24,158	24,158
Cash	-362	-297
Net debt consolidated	23,796	23,861
LTM EBITDA consolidated pro forma	3,991	3,991
Net leverage		6.0x
L2QA EBITDA consolidated pro forma	3,759	3,759
Net leverage		6.3x



Q2 2023 Free Cash Flow and Change in Net Debt



FCF excluding spectrum, IRUs and significant litigation paid and received



Non-GAAP Reconciliation to Unaudited Consolidated Interim Financial Statements GAAP Measures

€m	Q1-23	Q2-23
Revenue	2,740	2,769
Purchasing and subcontracting costs	-732	-755
Other operating expenses	-588	-437
Staff costs and employee benefits	-287	-274
Total	1,133	1,303
Share-based expense	-	-
Rental expense operating lease	-276	-280
Adjusted EBITDA	857	1,022
Depreciation, amortisation and impairment	-788	-858
Share-based expense	-	-
Other expenses and income	-9	-20
Rental expense operating lease	276	280
Operating profit/(loss)	336	425
Capital expenditure (accrued) - Financial Statements	593	562
New IRU	-4	-10
Capital expenditure (accrued) - Investor Presentation	589	552



Footnotes

The perimeter of consolidation for this presentation, unless stated otherwise, the Altice France Holding Restricted Group, consists of Altice France Holding S.A., Altice France S.A. and its consolidated entities, excluding the legal entity that has been declared as an 'unrestricted subsidiary', SportsCoTV S.A.S, the company that houses the Altice TV activity. All references made to Altice France in this presentation refer to "the Altice France Holding Restricted Group".	All pages
Accrued Capex in Q2 2023 excludes accruals related to the acquisition of a new IRU for an amount of €10 million	Slides 3, 5, 6, 18, 19
€1.4 billion liquidity includes €1.1 billion of undrawn revolvers and €0.3 billion of cash. The cash position is pro forma for the deferred consideration of €65 million, expected to be paid by 2024, related to the acquisition of Coriolis	Slides 3, 7
SFR capital structure and debt maturity refers to the Altice France Holding Restricted Group, comprised of Altice France Holding (Unsecured) and Altice France (Secured) Leverage is shown on an L2QA basis SFR (Altice France Holding Restricted Group) net debt is presented pro forma for the deferred consideration of €65 million, expected to be paid by 2024, related to the acquisition of Coriolis Altice France net debt excludes operating lease liabilities recognized under IFRS 16 and Altice France gross debt is net of swaps	Slides 3, 7, 16, 17
Interest as shown includes Altice France Holding interest	Slides 6, 18
Maturity profile as shown excludes other debt, leases and overdraft (c.€56 million) and is shown unswapped	Slide 7
H1 2023 "sold" as shown reflects what the network penetration would be on the XpFibre network if we assume the existing IRU tranches already sold are fully penetrated	Slide 8
Organic growth excluding the contribution of construction activities, related to the construction of the XpFibre FTTH network. The decline in the construction contribution will be offset by the contribution of SFR's interest in XpFibre (Altice France owns a 50.01% interest in the XpFibre joint venture, which is consolidated using the equity method in the financial statements)	Slides 13, 15

