# SFR Q3 2022 Results

November 22, 2022



### **Disclaimer**

#### FORWARD-LOOKING STATEMENTS

Certain statements in this presentation constitute forward-looking statements. These forward-looking statements include, but are not limited to, all statements of historical facts contained in this presentation, including, without limitation, those regarding our intentions, beliefs or current expectations concerning, among other things: our future financial conditions and performance, results of operations and liquidity; our strategy, plans, objectives, prospects, growth, goals and targets; and future developments in the markets in which we participate or are seeking to participate. These forward-looking statements can be identified by the use of forward-looking terminology, including the terms "believe", "could", "estimate", "expect", "forecast", "intend", "may", "plan", "project" or "will" or, in each case, their negative, or other variations or comparable terminology. Where, in any forward-looking statement, we express an expectation or belief as to future results or events, such expectation or belief is expressed in good faith and believed to have a reasonable basis, but there can be no assurance that the expectation or belief will be achieved or accomplished. To the extent that statements in this presentation, involve risks and uncertainties that could cause actual results to differ materially from those expressed or implied by such statements.

#### FINANCIAL MEASURES

SFR refers to the Altice France Holding Restricted Group. Altice France Holding S.A. is a subsidiary of Altice Luxembourg S.A. Altice France Holding S.A. holds 100% less one share of Altice France S.A. and Altice Luxembourg S.A. holds one share of Altice France S.A. The perimeter of consolidation for this presentation, the Altice France Holding Restricted Group, consists of Altice France Holding S.A., Altice France S.A. and its consolidated entities, excluding legal entities that have been declared as 'unrestricted subsidiaries', notably SportsCoTV S.A.S, the company that houses the Altice TV activity.

This presentation contains measures and ratios (the "Non-GAAP Measures"), including Adjusted EBITDA, Capital Expenditure ("Capex") and Operating Free Cash Flow, that are not required by, or presented in accordance with, IFRS or any other generally accepted accounting standards. We present Non-GAAP Measures because we believe that they are of interest to the investors and similar measures are widely used by certain investors, securities analysts and other interested parties as supplemental measures of performance and liquidity. The Non-GAAP Measures may not be comparable to similarly titled measures of other companies or have limitations as analytical tools and should not be considered in isolation or as a substitute for analysis of our, or any of our subsidiaries', operating results as reported under IFRS or other generally accepted accounting standards. Non-GAAP measures such as Adjusted EBITDA are not measurements of our, or any of our subsidiaries', performance or liquidity under IFRS or any other generally accepted accounting principles, including U.S. GAAP. In particular, you should not consider Adjusted EBITDA as an alternative to (a) operating profit for the period (as determined in accordance with IFRS) as a measure of our, or any of our subsidiaries', operating performance, (b) cash flows from operating, investing and financing activities as a measure of our, or any of our subsidiaries', ability to meet its cash needs or (c) any other measures of performance under IFRS or other generally accepted accounting standards. In addition, these measures may also be defined and calculated differently than the corresponding or similar terms under the terms governing our existing debt.

Adjusted EBITDA is defined as operating profit before depreciation, amortization and impairment, other expenses and income (capital gains, non-recurring litigation, restructuring costs), share-based expenses and after operating lease expenses (i.e., straight-line recognition of the rent expense over the lease term as performed under IAS 17 *Leases for operating leases*). This may not be comparable to similarly titled measures used by other entities. Further, this measure should not be considered as an alternative for operating income as the effects of depreciation, amortization and impairment excluded from this measure do ultimately affect the operating results, which is also presented within the Altice France Holding S.A. or Altice France S.A., as the case may be, annual and quarterly financial statements in accordance with IAS 1 - *Presentation of Financial Statements*. All references to EBITDA in this presentation are to Adjusted EBITDA, as defined in this paragraph.

Capital expenditure (Capex), while measured in accordance with IFRS principles, is not a term that is defined in IFRS. However, management believes it is an important indicator as the profile varies greatly between activities:

- The fixed business has fixed Capex requirements that are mainly discretionary (network, platforms, general), and variable Capex requirements related to the connection of new customers and the purchase of Customer Premise Equipment (TV decoder, modem, etc.).
- Mobile Capex is mainly driven by investment in new mobile sites, upgrade to new mobile technology and licenses to operate; once engaged and operational, there are limited further Capex requirements.
- Other Capex: mainly related to costs incurred in acquiring content rights.

Operating free cash flow (OpFCF) is defined as Adjusted EBITDA less Capex. This may not be comparable to similarly titled measures used by other entities. Further, this measure should not be considered as an alternative for operating cash flow as presented in the consolidated statement of cash flows in accordance with IAS 1 - *Presentation of Financial Statements*. It is simply a calculation of the two above mentioned non-GAAP measures.

Adjusted EBITDA and similar measures are used by different companies for differing purposes and are often calculated in ways that reflect the circumstances of those companies. You should exercise caution in comparing Adjusted EBITDA as reported by us to Adjusted EBITDA of other companies. Adjusted EBITDA as presented herein differs from the definition of "Consolidated Combined Adjusted EBITDA" for purposes of any of the indebtedness of the Altice France Holding Restricted Group. The financial information presented in this presentation, including but not limited to, the quarterly financial information, pro forma financial information as well as Adjusted EBITDA and OpFCF, is unaudited.



# Q3 2022 Summary

Residential service revenue, total revenue, EBITDA and OpFCF growth for Q3 2022:

- Total revenue grew by +3.4% YoY, telecom revenue grew by +3.4% YoY
- Total residential service revenue grew by +1.5% YoY
- Total EBITDA grew by +0.4% YoY, telecom EBITDA grew +1.0% YoY
- Total OpFCF grew by +2.6% YoY, telecom OpFCF grew by +3.8% YoY

\$57 million of debt bought back in the unsecured structure in Q3, translating into €16 million of net debt reduction

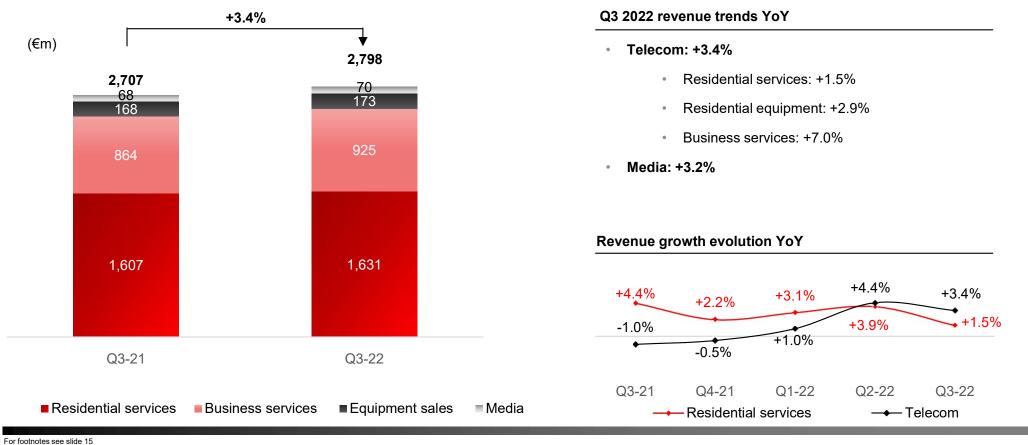
€1.2 billion liquidity, no debt maturity before 2025

Guidance:

- Mid-term: organic operating free cash flow growth of €1 billion, underpinned by revenue, EBITDA growth and Capex reduction (excluding impacts related to XpFibre)
- Target leverage of 4.5x net debt to EBITDA



### **Pro Forma Revenue Trends**



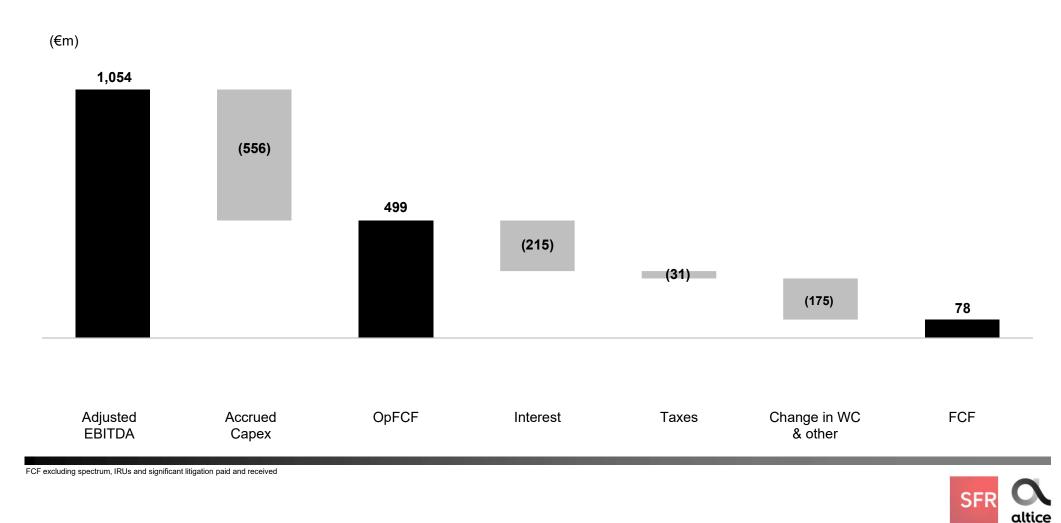
SFR Caltice

# **Summary Financials**

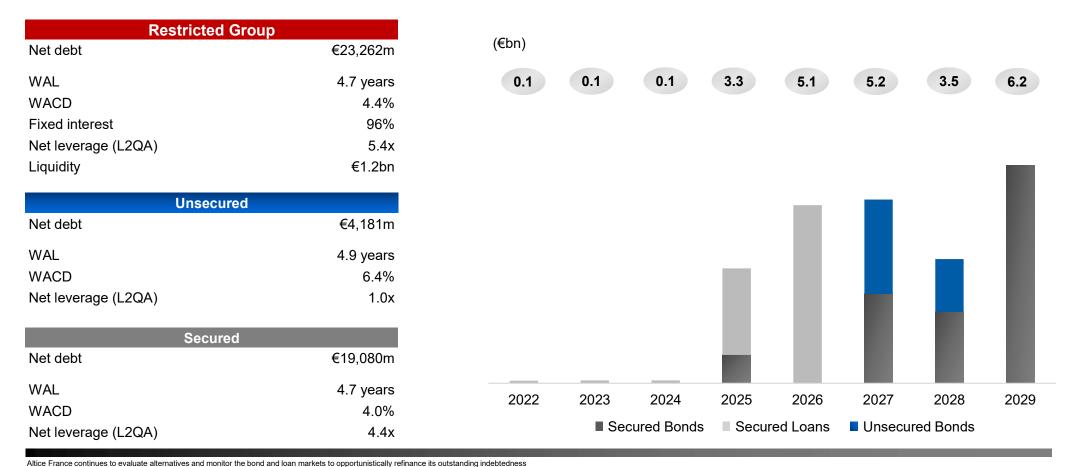
€m	Q3-21	Q3-22	Growth YoY
Residential services	1,607	1,631	+1.5%
Residential equipment	168	173	+2.9%
Business services	864	925	+7.0%
Telecom	2,639	2,728	+3.4%
Media	68	70	+3.2%
Revenue	2,707	2,798	+3.4%
Telecom	1,036	1,047	+1.0%
Media	14	8	n.m.
EBITDA	1,050	1,054	+0.4%
Telecom	557	549	-1.3%
Media	7	7	n.m.
Accrued Capex	564	556	-1.4%
Telecom	479	497	+3.8%
Media	7	1	n.m.
Fotal OpFCF	486	499	+2.6%



### Q3 2022 Free Cash Flow



### **Pro Forma SFR Capital Structure and Debt Maturity**



SFR Caltice

For other footnotes see slide 15

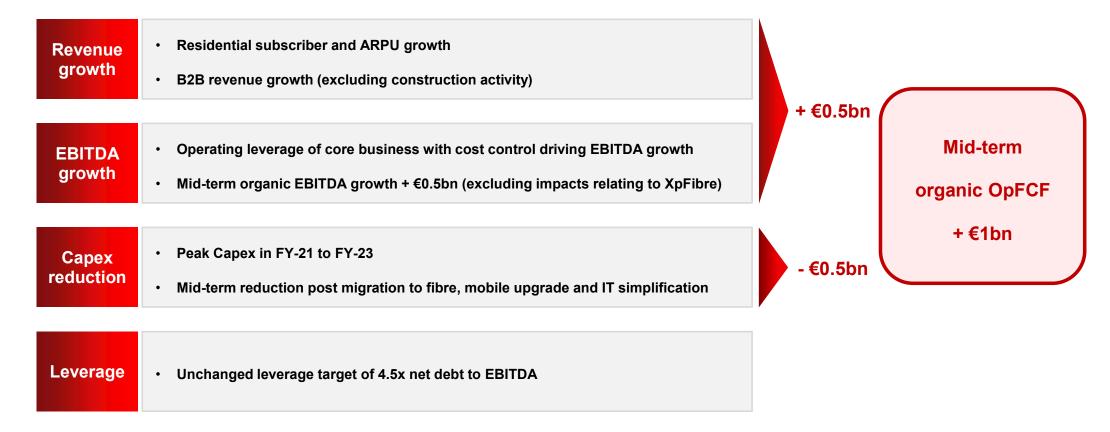
# Q&A



# Appendix



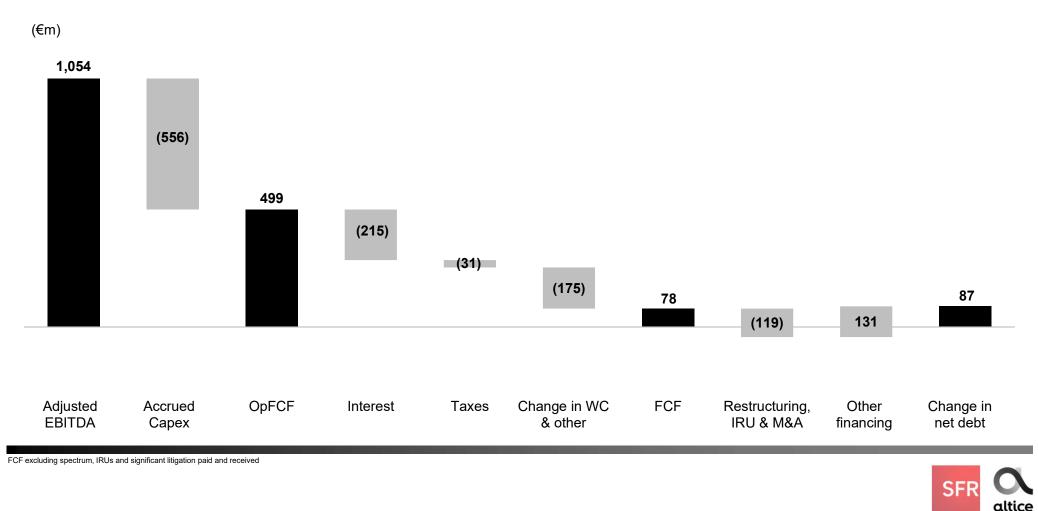
### **Mid-term Financial Objectives**



For footnotes see slide 15


SFR C altice

# Q3 2022 Free Cash Flow and Change in Net Debt



## **Reconciliation to Swap Adjusted Debt as of September 30, 2022**

€m	Actual	Pro Forma
Total debenture and loans from financial institutions	25,388	25,388
Value of debenture and loans from financial Institutions in foreign currency converted at closing FX rate	-26,796	-26,796
Value of debenture and loans from financial institutions in foreign currency converted at hedged rate	24,664	24,664
Transaction costs	177	177
Total swap adjusted value of debenture and loans from financial institutions	23,433	23,433
Commercial paper	54	54
Overdraft	5	5
Other debt and leases	125	125
Gross debt consolidated	23,617	23,617
Cash	-406	-356
Net debt consolidated	23,212	23,262





## Pro Forma Leverage Reconciliation as of September 30, 2022

€m	Actual	Pro Forma
Gross debt consolidated	23,617	23,617
Cash	-406	-356
Net debt consolidated	23,212	23,262
LTM EBITDA consolidated pro forma	4,118	4,141
Gross leverage		5.7x
Net leverage		5.6x
L2QA EBITDA consolidated pro forma	4,277	4,288
Gross leverage		5.5x
Net leverage		5.4x



# **Non-GAAP Reconciliation to Unaudited GAAP Measures**

€m	Q1-22	Q2-22	Q3-22
Revenue	2,733	2,843	2,799
Purchasing and subcontracting costs	-781	-768	-803
Other operating expenses	-525	-459	-415
Staff costs and employee benefits	-265	-268	-261
Total	1,162	1,348	1,320
Share-based expense	0	0	0
Rental expense operating lease	-257	-264	-266
Adjusted EBITDA	906	1,084	1,054
Depreciation, amortisation and impairment	-809	-844	-847
Share-based expense	0	0	0
Other expenses and income	-4	-37	-14
Rental expense operating lease	257	264	266
Operating profit/(loss)	349	468	459
Adjusted EBITDA - Financial Statements & Investor Presentation	906	1,084	1,054
Capital expenditure (accrued) - Financial Statements	626	600	565
New IRU	-3	-5	-6
5G & 4G spectrum frequency reorganisation	-	-	-3
Capital expenditure (accrued) - Investor Presentation	623	594	556

SFR C altice

# Footnotes

Altice France Holding S.A. is a subsidiary of Altice Luxembourg S.A. Altice France Holding S.A. holds 100% less one share of Altice France S.A. and Altice Luxembourg S.A. holds one share of Altice France S.A. and Altice Luxembourg S.A. holds one share of Altice France S.A. The perimeter of consolidation for this presentation, SFR (the Altice France Holding Restricted Group), consists of Altice France Holding S.A., Altice France S.A. and its consolidated entities, excluding legal entities that have been declared as 'unrestricted subsidiaries', notably SportsCoTV S.A.S, the company that houses the Altice TV activity. Financials are shown pro forma for the Hivory transaction which closed on October 28, 2021	All pages
Accrued Capex in Q3 2022 excludes accruals related to the acquisition of a new IRU for an amount of €6 million and 5G spectrum frequency reorganization for an amount of €3 million	Pages 3, 5, 6
€1.2 billion liquidity includes €0.88 billion of undrawn revolvers and €0.36 billion of cash. The cash position as shown is pro forma for the deferred consideration, expected to be paid in several instalments by 2024, related to the acquisition of Coriolis (€115 million deferred consideration in total, of which €65 million is reflected in actual net debt and €50 million pro forma net debt)	Pages 3, 7
SFR capital structure and debt maturity refers to the Altice France Restricted Group, comprised of Altice France Holding (Unsecured) and Altice France (Secured) Leverage is shown on an L2QA basis and reflects the impacts for the Hivory and Coriolis transactions SFR (Altice France Restricted Group) net debt is presented pro forma for the deferred consideration, expected to be paid in several instalments by 2024, related to the acquisition of Coriolis (€115 million deferred consideration in total, of which €65 million is reflected in actual net debt and €50 million pro forma net debt) Altice France net debt excludes operating lease liabilities recognized under IFRS 16 and Altice France gross debt as shown is net of swaps	Pages 3, 7, 11, 12
Interest as shown includes Altice France Holding interest	Page 6
Maturity profile and gross debt as shown exclude other debt, leases and overdraft (c.€130 million)	Page 7
Organic growth excluding the contribution of construction activities, related to the construction of the XpFibre FTTH network. The decline in the construction contribution will be offset by the contribution of SFR's interest in XpFibre (Altice France owns a 50.01% interest in the XpFibre joint venture, which is consolidated using the equity method in the financial statements)	Page 10

